

November, 2004

Comparative Study of Theoretical Versus Actual Weight Gain for a Surelease[®] Barrier Membrane on Coated Pellets

Laura K. Scattergood, Kurt A. Fegely*, Pankaj R. Rege, David M. Ferrizzi, and Ali R. Rajabi-Siahboomi; Colorcon, West Point, PA, USA *Corresponding author

INTRODUCTION

Multiparticulate systems for drug delivery have become increasingly popular due to their use in multi-drug formulations to achieve superior clinical effects and flexible release profiles. The quantity of polymer deposition or thickness of the functional film on the multi-particulates, is the critical factor affecting the integrity of the systems as well as drug release rates. There has been major interest in the industry to correlate the theoretical and actual polymer deposition of these systems during formulation, scale up and manufacturing. The aim of this study was to analytically quantify ethylcellulose deposited on drug loaded nu-pariels, coated with Surelease to various theoretical weight gains. Chlorpheniramine Maleate release profiles from the Surelease coated pellets were evaluated.

MATERIALS AND METHODS

Drug Loading

Four batches of SureSpheresTM, drug layering substrate, 14-18 mesh, 18-20 mesh, 20-25 mesh and 30-35 mesh were drug loaded [Chlorpheniramine Maleate (37.5 mg/gm)] in the rotor unit of the Glatt GPCG-3 using PVP K30 as the binding agent.

Surelease Coating

Drug loaded beads were then coated with Surelease (diluted to 15% solids w/w) in the Wurster unit of the GPCG-3 (Table 1). Samples were pulled every 4 percent weight gain from 1-20% weight gain of Surelease.

Ethylcellulose Content Evaluation

Approximately 500 mg of coated beads were ground and the ethylcellulose was extracted into tetrahydrofuran after 30 minutes of shaking. The extracted samples were analyzed for ethylcellulose content by GPC/HPLC with a Waters refractive index detector using a Shodex KF-801 GPC column. Results were calculated using the area under the peak and reported as percent ethylcellulose content.

Drug Release Method

Chlorpheniramine Maleate release from 1 gram of coated pellets in 1000 mL of deionized water was measured using a USP Apparatus I (baskets) method at 100 rpm ($37.0 \pm 0.5^{\circ}$ C). Drug release was detected using a UV spectrophotometer at 267nm.

RESULTS & DISCUSSION

The system suitability and calibration curve (R^2 =0.9999) for ethylcellulose content evaluation were determined. Figure 1 shows the refractive index detector output for selected standards and Surelease coated bead samples. Figure 2 shows the actual ethylcellulose content of the pellets coated with Surelease against theoretical weight gain for various size fractions of pellets. There was a strong correlation between the actual and theoretical ethylcellulose content (correlation coefficients: R^2 as shown in Table 2) irrespective of pellet size fractions used here.

Average Parameter Values								
Nu-Pariel Sizes	14-18 mesh	18-20 mesh	20-25 mesh	30-35 mesh				
Inlet Air Temp (°C)	56.6	59.9	59.6	60.5				
Product Temp (°C)	43.1	42.6	42.3	42.6				
Exhaust Air Temp (°C)	41.5	40.4	40.8	40.4				
Fluid Del. Rate (gm/min)	24.5	24.3	25.0	24.0				
Atomizing Air Press (Bar)	2.0	2.0	2.0	2.0				
Exhaust Flap Setting (%)	60.0	60.0	60.0	60.0				
Air Volume (m ³ /hr)	106.9	78.1	73.7	73.9				
Air Velocity (m/s)	8.3	7.6	7.5	7.2				

Table 1. Coating process parameters

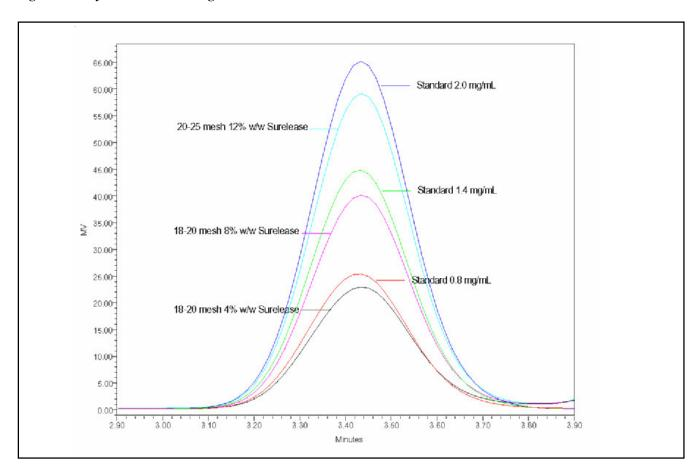


Figure 1: Ethlycellulose Chromatograms for Standard and Surelease Coated Pellets

Figure 2. Theoretical Weight Gain vs. Actual Ethlycellulose Content on Surelease Coated Pellets

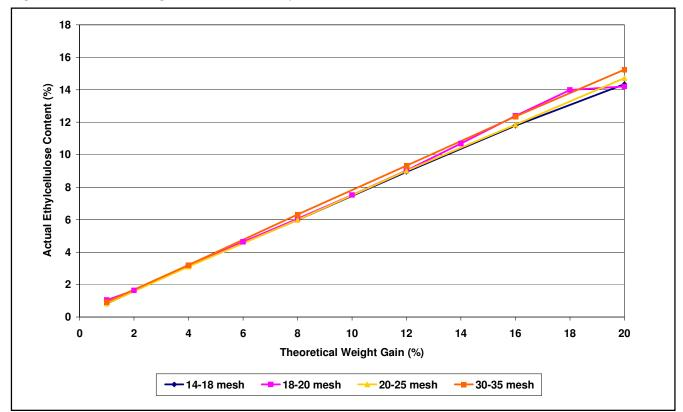


 Table 2.
 Correlation coefficient (R²) values for curves in Figure 2.

R ² Values								
Bead Size	14-18 mesh	18-20 mesh	20-25 mesh	30-35 mesh				
R² Values	0.9994	0.9956	0.9999	0.9999				

Decreasing particle size of a unit weight of beads will lead to a significant increase in the surface area available for polymer deposition. Therefore, the polymer coating weight gain required for a known quantity of smaller beads to achieve similar release profiles to those for larger beads will be much higher. Drug release from Surelease coated pellets is governed by Ficks first law of diffusion:

$$\frac{dQ}{dt} = \frac{ADk\Delta C}{l}$$

Where, A is the surface area of the pellets, D is the diffusion coefficient, k is the partition coefficient, ΔC is the concentration gradient, and l is the film thickness.

Hence larger particles that had a thicker film exhibited slower release of the drug (Figure 3).

In an attempt to match the release profiles for samples of varying weight gain and size fraction, the f2 similarity factor was utilized to mathematically compare the dissolution profiles.

The profiles compared in Figure 3 have f2 values between 75 and 94 indicating the similarity of the profiles.

CONCLUSIONS

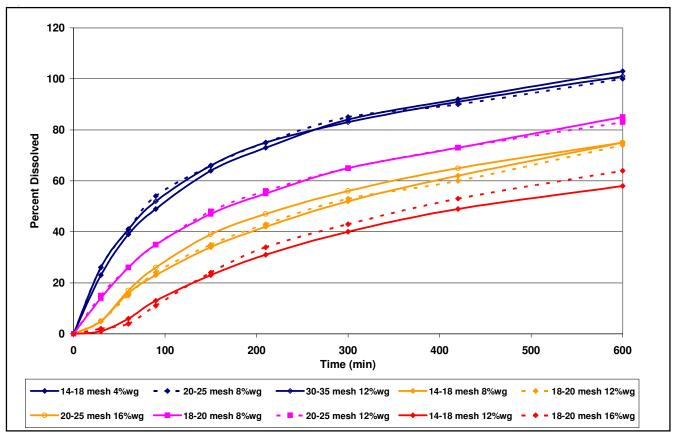
Ethylcellulose assay coupled with dissolution testing are complementary techniques allowing prediction of release rates when working with various size particles and coating weight gain. Analytical quantification of ethylcellulose on the coated pellets showed a strong correlation between the theoretical weight gain and the actual level of ethylcellulose on the pellets.

Assay of pellets for ethylcellulose may provide a valuable tool to determine weight gain during product development, scale-up, and commercialization in order to validate the coating process.

REFERENCE

1. Jeffery W. Moore, Henry Flanner, "Mathematical Comparison of Dissolution Profiles", Pharmaceutical Technology, pg. 64 June 1996.

Figure 3. Chlorpheniramine Maleate Release Profiles from Pellets Coated with Surelease.



World Headquarters

Colorcon

415 Moyer Blvd., P.O. Box 24, West Point, PA 19486-0024 Tel: 215-699-7733 Fax: 215-661-2605 Web Site: www.colorcon.com e.mail: modified_release@colorcon.com

Locations United States	Telephone	Facsimile	Locations Asia/Pacific	Telephone	Facsimile
Santa Ana, California	714-549-0631	714-549-4921	Singapore	65-6438-0318	65-6438-0178
Indianapolis, Indiana	317-545-6211	317-545-6218	Fuji-gun, Shizuoka, Japan	81-5-4465-2711	81-5-4465-2730
Humacao, Puerto Rico	787-852-3815	787-852-0030	Shanghai, China	86-21-5442-2222	86-21-5442-2229
			Goa, India	91-0832-2883434	91-0832-2883440
Europe			Seoul, Korea	822-2057-2173	822-2057-2179
Dartford, Kent, England	44-1322-293000	44-1322-627200			
Bougival, France	33-1-3082-1582	33-1-3082-7879	Latin America		
Idstein, Germany	49-6126-9961-0	49-6126-9961-11	Buenos Aires, Argentina	54-911-4552-1565	54-911-4552-3997
Gallarate, Italy	39-0331-776932	39-0331-776831	Cotia, Brasil	55-11-4612-4262	55-11-4612-3307
Budapest, Hungary	36-1-200-8000	36-1-200-8010	Bogota, Colombia	571-418-1202	571-418-1257
Istanbul, Turkey	90-216-465-0360	90-216-465-0361	Caracas, Venezuela	58-212-793-3459	58-212-781-2619
Barcelona, Spain	34-9-3589-3756	34-9-3589-3792	Santa Fe, Mexico	52-55-5292-1611	52-55-5292-1750

The information contained herein, to the best of our knowledge is true and accurate. Any recommendations or suggestions are made without warranty or guarantee, since the conditions of use are beyond our control. Any information contained herein is intended as a recommendation for use of our products so as not to infringe on any patent.

©2004 Colorcon. The information contained in this document is proprietary to Colorcon and may not be used or disseminated inappropriately.

Surelease® is a registered trademark of BPSI Holdings, Inc.

mr/poster/SureSpheres/stud_comp_wt_gain_REV/rev1.2009