Simultaneous Application of a Two-part Delayed Release Coating in a Single Pass Continuous Coating Process

Charles Cunningham, Jörg Crönlein, Oliver Nohynek, and Ali Rajabi-Siahboomi

Colorcon, Inc.; Colorcon GmbH; DRIAM Anlagenbau GmbH

CRS

Poster Reprint 2018

Introduction

The objective of this study was to evaluate the application of both a seal-coating and an aqueous enteric coating to acetylsalicylic acid (Aspirin) tablets in a single pass continuous method.

Methods

Acetylsalicylic acid tablets 325 mg were used as the substrate; with the two-part fully formulated coating system consisting of an Opadry® clear seal-coat, and a pigmented enteric coating system, Acryl-EZE® (both from Colorcon Inc., USA), prepared at 10% and 20% solids concentration respectively.

The coating was conducted in a DRIACONTI-T continuous cycled coating machine (Driam GmbH, Germany) (Figure 1).

Figure 1. Driaconti-T Pharma Coating Machine



The coating machine is equipped with a rotating, perforated 100 cm diameter drum. The drum is divided into 7 individual coating chambers, using 30 cm high separating walls, spaced 22 cm apart. Tablets are fed into the first coating chamber from a pre-warming hoper, where the required quantity of tablets are heated to the desired temperature prior to coating. The "mini-batches" are then transferred from chamber to chamber, as the required amount of film coating for each segment has been applied. To facilitate batchwise tablet movement through the length of the pan, a pneumatically controlled flap is built into each of the separating walls. When activated, the flap opens fully across the width of the individual chambers to form a helical configuration, passing tablets from one

chamber to the next within one complete pan rotation. The flap is then closed and the next spray sequence begins. The seal-coat was applied at 10% solids concentration to a 2% weight gain (WG) in chambers 1 and 2 (1% WG per chamber). The enteric coat was applied at 20% solids concentration to a 10% WG in chambers 3-7 (2% WG per chamber) as shown in Figure 2



Figure 2. Schematic of the Driaconti-T Coating Process

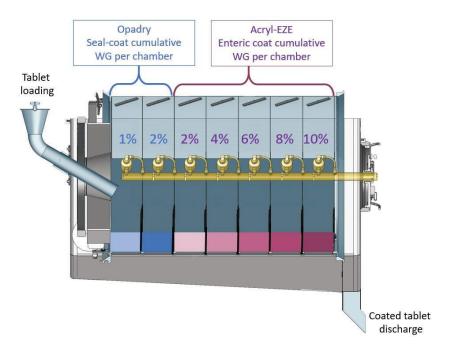


Table 1. Coating Process Parameters

Parameter	Setting
Spray rate (g/min/chamber)	45
Tablet load per chamber (kg)	18
Process air volume (m3/hr)	3,600
Inlet temperature (°C)	54-55
Exhaust temperature (°C)	39-42
Product temperature (°C)	39-43
Atomizing air pressure (bar)	1.1
Pattern air pressure (bar)	0.7
Pan speed (rmp)	8.0
Coating time per cycle (min)	40.0
Product transfer time per cycle	1.0
(min)	
Total tablet throughput rate	26.0
(kg/hr)	

At the completion of the 7 full cycles of coating, the process was stopped and tablets were sampled from each of the chambers to assess coated tablet properties. The coating process parameters are shown in Table 1.

Tablet samples from chambers 3-7 were tested for % acid uptake using a modified disintegration method: tablets were weighed before and after 2 hours exposure to 0.1N HCI. Samples taken from chambers 5-7 were also tested according to USP Aspirin Delayed Release Tablets monograph.

Results

Figure 3. Final Coated Tablet Appearance



The process resulted in a tablet coating throughput rate of 26.4 kg/h. Coated tablets, sampled from each chamber at the end of the trial, were smooth, uniform in color and free of visual defects (Figure 3).

Following a two-hour disintegration test in 0.1N HCI, samples from chambers 5, 6 and 7 (6%, 8% and 10% WG of Acryl-EZE) exhibited no signs of defect and acid uptake values less than 2.4% (Figure 4).



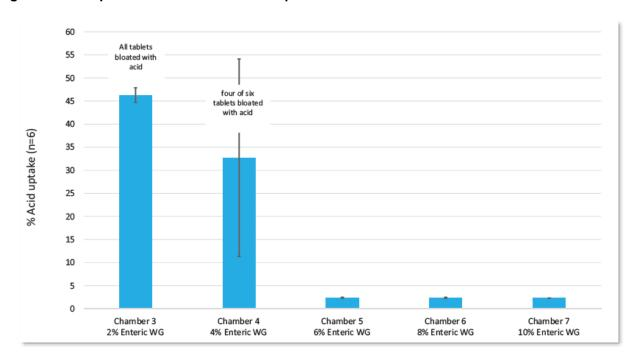


Figure 4. Acid Uptake Values for Tablets Sampled from Chambers 3-7

USP dissolution testing confirmed robust enteric coating performance with no drug release in 0.1N HCI from samples \geq 6% WG, and greater than 90% released within 45 minutes in pH 6.8 buffer (Figure 5).

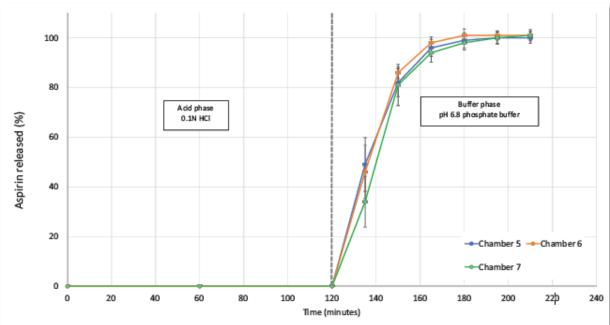


Figure 5. Dissolution Profiles for Tablets Sampled from Chambers 5-7

Conclusions

The unique segmented chamber design of the DRIACONTI-T coater was used to sequentially apply two separate coating systems, with different solids concentrations and functionality, in a single continuous coating process. The Acryl-EZE coating formulation provided enteric protection lower than the initially targeted 10% WG; thus, offering the opportunity to further increase production throughput rates by optimizing the coating weight gain in each chamber.

The information contained herein, to the best of Colorcon, Inc.'s knowledge is true and accurate. Any recommendations or suggestions of Colorcon, Inc. with regard to the products provided by Colorcon, Inc. are made without warranty, either implied or expressed, because of the variations in methods, conditions and equipment which may be used in commercially processing the products, and no such warranties are made for the suitability of the products for any applications that you may have disclosed. Colorcon, Inc. shall not be liable for loss of profit or for incidental, special or consequential loss or damages.

Colorcon, Inc. makes no warranty, either expressed or implied, that the use of the products provided by Colorcon, Inc., will not infringe any trademark, trade, copyright, patent or other rights held by any third person or entity when used in the customer's application.

For more information, contact your Colorcon representative or call:

North America Europe/Middle East/Africa Latin America India China +1-215-699-7733 +44-(0)-1322-293000 +54-1-5556-7700 +91-832-6727373 +86-21-61982300

You can also visit our website at www.colorcon.com name



© BPSI Holdings LLC, 2018.

The information contained in this document is proprietary to Colorcon and may not be used or disseminated inappropriately.

All trademarks, except where noted, are property of BPSI Holdings, LLC.

CRS_2018_CRC_ContCoat_OY_ACRYL