

Poster Reprint

Controlled Release Society Annual Meeting

June 2005

# Predictability of Drug Release from Multiparticulate Systems Coated with an Aqueous Ethylcellulose Dispersion

Pankaj R. Rege, Kurt A. Fegely, Laura K. Scattergood and Ali R. Rajabi-Siahboomi Modified Release Technologies, Colorcon, Moyer Boulevard, West Point, PA 19486 Email: modified\_release@colorcon.com

### **Abstract Summary**

Ethylcellulose content of pellets of various size fractions coated with an aqueous ethylcellulose dispersion (Surelease<sup>®</sup>) was measured by a GPC/HPLC with a refractive index detector. A correlation between the actual and theoretical ethylcellulose weight gain on coated pellets were found. Larger beads had higher quantity of the polymer deposited on them, and exhibited slower drug release. Ethylcellulose weight gain on the pellets affected the onset of release but not equilibrium release rate.

### Introduction

Ethylcellulose is one of the most widely used water-insoluble polymer in film-coating to achieve extended drug release. Historically, due to its solubility characteristics ethylcellulose has been applied in organic solutions to generate films of various permeabilities<sup>1,2</sup>. The quantity of polymer deposition or thickness of the functional film on the multi-particulates is the critical factor affecting the integrity of these systems as well as drug release rates. There have been some efforts to quantify actual weight gain or film thickness on barrier film coated pellets<sup>3</sup>. However, in most coating applications the amount of ethylcellulose coating that is added is usually based on theoretical weight gain. This method of quantification by weight is prone to variability since it assumes that all theoretical weight of polymer added is deposited on the product and the efficiency of coating is 100%.

The aim of this study was to analytically quantify ethylcellulose deposited on drug loaded Nu-pareils, coated with aqueous ethylcellulose dispersion (Surelease) to various theoretical weight gains. Chlorpheniramine Maleate (CPM), a highly water soluble drug (1 in 4), was used as the candidate drug in this study.

## Experimental

### **Coating Process:**

Four batches of sugar spheres (Nu-pareils) 14-18 mesh, 18-20 mesh, 20-25 mesh, and 30-35 mesh were drug loaded [CPM (37.5 mg/gm)] in the rotor unit of the Glatt GPCG-3 using PVP K30 as the binding agent. The corresponding bead sizes are 1000-1410  $\mu$ m, 840-1000  $\mu$ m, 710-840  $\mu$ m, and 500-590  $\mu$ m, respectively. The drug loaded beads were then coated with Surelease (diluted to 15% solids w/w) in the Wurster unit of the GPCG-3. During the coating of the different sized beads, the product bed temperature was maintained at 42.7±0.5°C by controlling the inlet air temperature (59±2°C). Samples were pulled every 4 percent weight gain from 1-20% weight gain of Surelease. The coating process parameters are shown in Table 1.

Nu-pareil Sizes (mesh)	14-18	18-20	20-25	30-35
Inlet Air Temp (°C)	56.6	59.9	59.6	60.5
Product Temp (°C)	43.1	42.6	42.3	42.6
Exhaust Air (°C)	41.5	40.4	40.8	40.4
Fluid Delivery Rate (g/min)	24.5	24.3	25.0	24.0
Atomizing Air pres. (Bar)	2.0	2.0	2.0	2.0
Exhaust Flap Set (%)	60.0	60.0	60.0	60.0
Air Volume (Me=3/hr)	106.9	78.1	73.7	73.9
Air Velocity (m/s)	8.0	7.6	7.5	7.2

### **Table 1. Surelease Coating Process Parameters**



### **Drug Release Determination:**

Chlorpheniramine Maleate (CPM) release from 1 gram of coated pellets in 1000 mL of deionized water was measured using a USP Apparatus I (baskets) method at 100 rpm ( $37\pm0.5^{\circ}$ C). Drug release was detected using UV spectrophotometer at 267nm.

#### **Ethylcellulose Content Evaluation:**

Approximately 500 mg of coated beads were ground and the ethylcellulose was extracted into tetrahydrofuran after 30 minutes of shaking. The extracted samples were analyzed for ethylcellulose content by GPC/HPLC with a Waters refractive index detector using a Shodex KF-801 GPC column. Results were calculated from the area under the peak and reported as percent ethylcellulose content.

#### **Results and Discussion**

The system suitability and calibration curve ( $r^2=0.9999$ ) for ethylcellulose content evaluation were determined. Figure 1 shows the refractive index detector output for selected standards and Surelease coated bead samples.

#### Figure 1. Chromatograms for Selected Ethylcellulose Standards and Surelease Coated Bead Sample

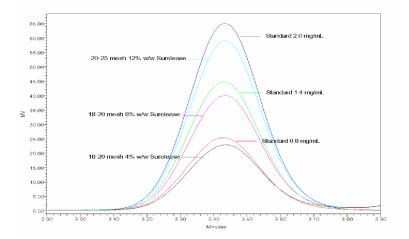


Figure 2 shows the actual ethylcellulose content of the Nu-pareils coated with Surelease against theoretical weight gain for various size fractions of pellets. There was a strong correlation between the actual and theoretical ethylcellulose content ( $r^2 = 0.9999$ ). The relationship between the theoretical and actual ethylcellulose content is summarized in Equation 1.

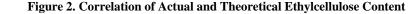
$$X_A = 1.0019 \bullet X_T + 0.0002$$

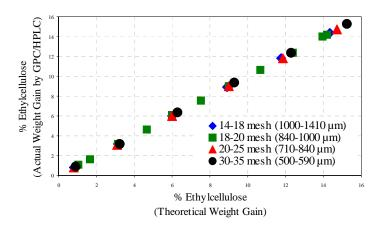
(Equation 1)

Where,

 $X_A = \%$  Ethylcellulose [actual], and

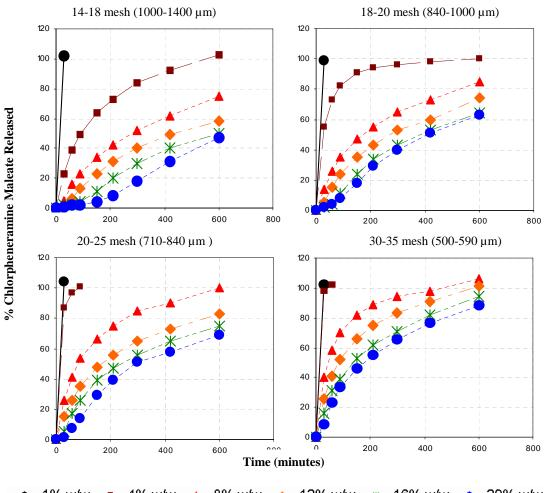
 $X_{T} = \%$  Ethylcellulose [theoretical].





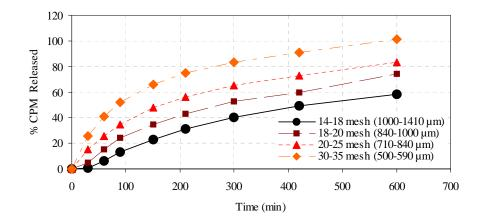
Release rate of CPM decreased with increasing Surelease applied and with increasing bead size. Figure 3 exhibits the drug release profiles from beads of various size fractions as a function of Surelease weight gain.

### Figure 3. Release Profile of CPM from Beads Coated to Different Weight Gain of Surelease

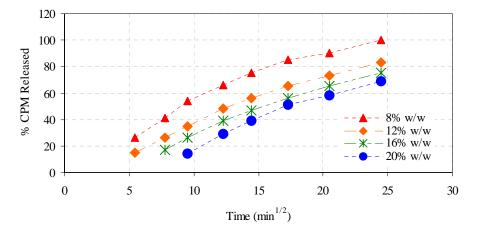


\_●\_ 1% w/w \_■\_ 4% w/w --▲-- 8% w/w - ◆- 12% w/w --\*-- 16% w/w --●-- 20% w/w

Decreasing the bead size increases the surface area available for polymer deposition, thereby reducing the thickness of the functional film. Larger beads due to lower total surface area, had a thicker film, and exhibited slower release of the drug (Figure 4).



Drug release was also plotted against the square root of time to determine the rate of CPM release. Representative square root of time release profiles for CPM from 20-25 mesh beads are shown in Figure 5.



Interestingly, Surelease weight gain affected the release profile of CPM, by affecting the onset of drug release. However, once drug release was initiated, the release profiles were similar irrespective of the amount of Surelease applied. In this case it appears that the initial lag time is more dependent on the thickness of the ethylcellulose film than the remaining release profiles. This phenomenon may be drug solubility, drug molecular weight dependent.

### Conclusions

Analytical quantification of ethylcellulose on the coated pellets showed a strong correlation between the theoretical weight gain and the actual ethylcellulose on the pellets following a fluid bed coating process. This method may be used to validate process efficiency of an aqueous ethylcellulose dispersion coating system. This is also a powerful technique during formulation development to assist scale up of process parameters and achieving similar release profiles.

Drug release profiles from Surelease coated beads were dependent on the thickness of the functional film as well as the bead size. Adjusting the Surelease film thickness allowed altering the onset of drug release, followed by controlled release of the drug.

### References

- 1. J. Spiteal and R. Kinget, "Influence of Solvent Composition upon Film Coating," Pharm. Acta. Helv. 55, 157-160 (1980).
- U. Iyer, W. Hong, N. Das, and I. Ghebre-Sellassie, "Comparative Evaluation of Three Organic Solvent and Dispersion-Based Ethylcellulose Coating Formulations," Pharm. Tech., 68-86, September (1990).
- 3. G. Heinicke and J. Schwartz, "Particle Size Distributions of Inert Spheres and Pelletized Pharmaceutical Products by Image Analysis," Pharm. Dev. Tech., 9 (4), 359-367, (2004).

World Headquarters

Colorcon

415 Moyer Blvd., P.O. Box 24, West Point, PA 19486-0024 Tel: 215-699-7733 Fax: 215-661-2605 Website: www.colorcon.com e-mail: info@colorcon.com

Locations United States	Telephone	Facsimile	Locations Asia/Pacific	Telephone	Facsimile
Santa Ana, California	714-549-0631	714-549-4921	Singapore	65-6438-0318	65-6438-0178
Indianapolis Indiana	317-545-6211	317-545-6218	Fuji-gun, Shizuoka, Japan	81-5-4465-2711	81-5-4465-2730
Humacao, Puerto Rico	787-852-3815	787-852-0030	Shanghai, China	86-21-5442-2222	86-21-5442-2229
			Goa, India	91-832-288-3434	91-832-288-3440
Europe			Seoul, Korea	82-2-2057-2713	82-2-2057-2179
Dartford, Kent, England	44-1322-293000	44-1322-627200			
Bougival, France	33-1-3082-1582	33-1-3082-7879	Latin America		
Idstein, Germany	49-6126-9961-0	49-6126-9961-11	Buenos Aires, Argentina	54-11-4552-1565	54-11-45523997
Gallarate, Italy	39-0331-776932	39-0331-776831	Cotia, Brasil	55-11-4612-4262	55-11-4612-3307
Budapest, Hungary	36-1-200-8000	36-1-200-8010	Bogota, Colombia	571-418-1202	571-418-1257
Istanbul, Turkey	90-216-465-0360	90-216-465-0361	Caracas, Venezuela	58-212-442-4819	58-212-442-8724
Barcelona, Spain	34-9-3589-3756	34-9-3589-3792	Santa Fe, Mexico	52-55-3000-5700	52-55-3000-5701/02

The information contained herein, to the best of our knowledge is true and accurate. Any recommendations or suggestions are made without warranty or guarantee, since the conditions of use are beyond our control. Any information contained herein is intended as a recommendation for use of our products so as not to infringe on any patent.

© Colorcon, 2005. The information contained in this document is proprietary to Colorcon and may not be used or disseminated inappropriately. Surelease<sup>®</sup> is a registered trademark of BPSI Holdings Inc mr/crs2005/drug\_rel\_predict\_pr/Rev1\_08.2005